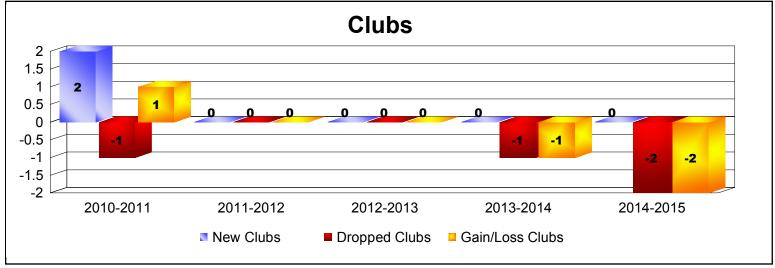
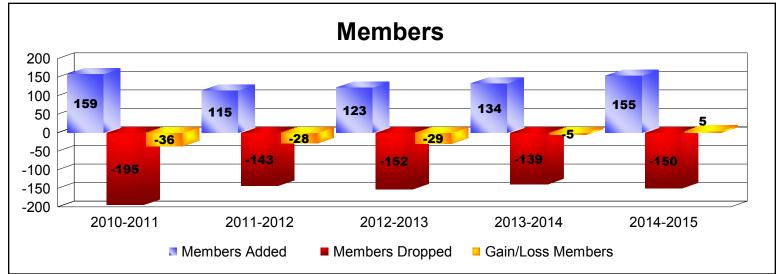
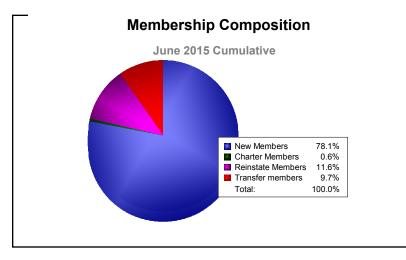
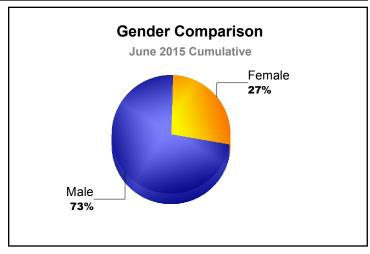
District 11 D1 As of June 2015 Cumulative

Year	New Clubs	Dropped Clubs	Gain/ Loss Clubs	New Members	Charter Members	Reinstate Members	Transfer Members	Total Member Added	Total Members Dropped	Gain/ Loss Members
2010-2011	2	-1	1	88	54	11	6	159	-195	-36
2011-2012	0	0	0	92	0	18	5	115	-143	-28
2012-2013	0	0	0	99	2	16	6	123	-152	-29
2013-2014	0	-1	-1	122	2	6	4	134	-139	-5
2014-2015	0	-2	-2	121	1	18	15	155	-150	5
Average	0	-1	0	104	12	14	7	137	-156	-19









MBR0065 Page 1 of 1 7/23/2015 9:07:30AM